

Collection development statistics on Millennium

Sunette Steyn Collection Developer Unisa Library



Web Management Reports

- Graphical management reports accessible via a Web browser
- System generated statistics
- Can export reports to excel
- View reports at:
 - http://millennium.unisa.ac.za/manage



Report window







USER ACCESS

- Patron Searches
- Web Access
- E-Reserves
- User Functions

CIRCULATION

- Circ Activity
- Cross-Tab

COLLECTION


- Age of Coll
- Coll Dev

ACQUISITIONS

- Fund Reports
- Vendor Info

INN-Reach

Site Activity



Collection Development reports

- How current is your stock?
- Do you have an aging collection?
- No. of bibs and items catalogued
- Gaps in your collection
- Do new purchases/additions match user needs?
- Average cost per circulation



Age of Collection reports														
Scat table: Research Collection Subject Areas				Location(s): All					Created on 04-08-11					
Category	Description	2010 - 2019	2000 - 2009	1990 - 1999	1980 - 1989	1970 - 1979	1960 - 1969	1950 - 1959	1940 - 1949	1930 - 1939	1920 - 1929	<1919	No Date	TOTAL
-1	No Call #	179	1081	2865	1227	1663	901	435	173	119	98	223	12541	21505
0	Not in table	9061	29051	31021	21839	12675	7796	3976	2442	2118	1824	23778	44251	189832
1	Knowledge	5	52	83	99	55	49	14	2	4	1	1	24	389
2	Research	34	204	181	204	105	37	11	2	1	0	2	49	830
3		110	873	1311	977	212	24	6	0	0	1	0	227	3741
4	Computer Science	236	5128	5635	2891	499	122	10	2	0	0	0	529	15052
5	Mysteries & Hoaxes	1	12	16	22	31	21	30	0	0	0	0	6	139
6	The Book	1	14	35	45	73	63	30	11	10	7	25	29	343
7		0	36	237	363	494	495	144	45	27	13	72	260	2186
8	Information Science (Old)	0	0	0	63	348	337	26	0	0	0	0	61	835
9	Information Science	136	1631	3068	3654	3734	2038	632	185	145	85	96	1766	17170
10	Encyclopaedias	3	28	120	43	36	31	22	11	7	4	18	27	350
11	Collections of Writings	0	0	0	5	22	9	7	4	4	4	20	6	81
12	Serial Indexes	0	14	32	38	5 3	40	25	2	4	0	4	31	243
13	Organizations	2	13	41	49	52	54	11	5	4	0	4	34	269
14	Museum Sciences	8	35	121	91	55	27	5	2	3	0	2	32	381
15		45	285	511	523	602	243	64	27	22	8	14	274	2618
16	Publishing	14	81	169	195	29	8	3	1	0	2	1	53	556
17	General Collections	0	14	44	59	19	21	8	2	3	2	4	23	199
18	Manuscripts	0	10	30	52	140	159	70	14	17	21	30	39	582
19		102	1656	3283	4063	4418	2761	1002	343	209	185	336	1699	20057
20		262	2686	5303	5083	5661	2242	667	211	141	86	68	1888	24298

Ethics

Philosophy of Theology

Collection Development Report

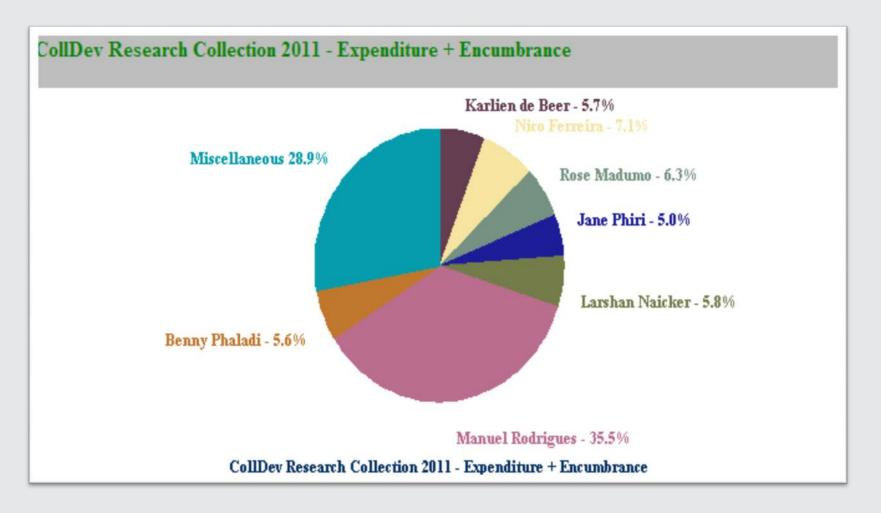
Category	Description	Size of Collection: Items	Items Added	Bibs Cataloged	Orders	Orders with Payment	R Amount of		Average R per Order	Average Circulations	Avg R per Bib Cataloged
35	Classical Religion	452	10	11	9	8	R8,195.91	34	R910.65	3.40	R745.08
36	Judaism	5357	54	42	34	35	R33,016.80	121	R943.33	2.24	R786.11
37	Islam	4232	101	93	78	78	R43,192.29	211	R553.74	2.09	R464.43
38	Sociology	88182	1673	1017	876	877	R710,297.60	9120	R809.91	5.45	R698.42
39	Statistics	1207	4	1	0	2	R1,844.73	2	R922.36	0.50	R1,844.73
40	Political Science	57717	817	504	433	432	R381,953.80	3618	R884.15	4.43	R757.84
41	Economics	36689	472	280	235	247	R206,110.19	1693	R834.45	3.59	R736.10
42	Financial Economics	14690	319	234	186	197	R148,657.34	956	R754.60	3.00	R635.28
43	Land Economics	8423	138	117	94	95	R64,646.50	751	R680.48	5.44	R552.53
44	Cooperatives (Economics)	し わ/わ	3	3	2	2	R862.38	15	R431.19	5.00	R287.46
45	Socialism	4780	9	11	9	8	R3,094.01	51	R386.75	5.67	R281.27
46	Public Finance	5777	128	50	42	43	R72,115.32	277	R1,677.10	2.16	R1,442.30
47	International Economics	3552	88	33	40	41	R51,110.13	333	R1,246.58	3.78	R1,548.79
48	Production Economics	33579	508	334	270	278	R214,945.68	1822	R773.18	3.59	R643.54
49	Macroeconomics	5069	70	42	41	40	R32,661.85	191	R816.54	2.73	R777.66
51	International Law	16933	275	152	141	164	R199,357.68	743	R1,215.59	2.70	R1,311.56

Fund Reports

CollDev Research Collection 2011

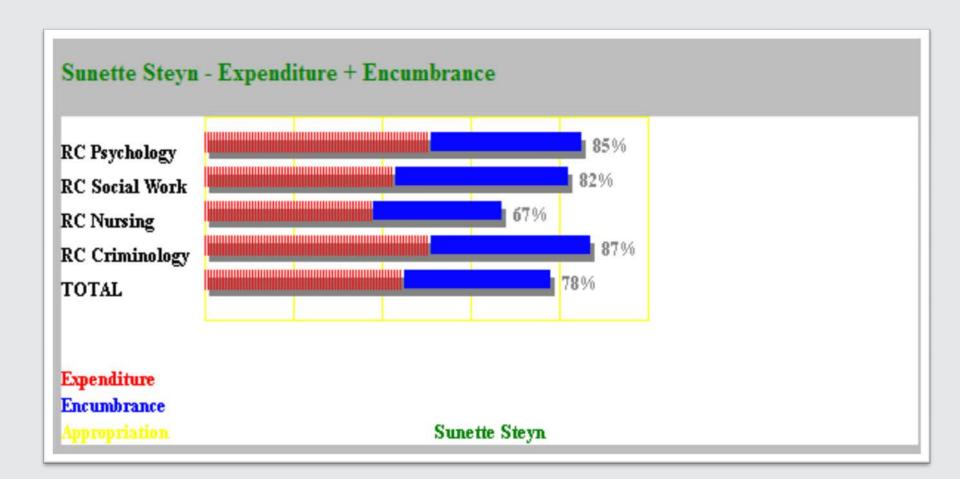
		Appropriation	Expenditure	Encumbrance	Free Balance	Cash Balance
1	Karlien de Beer	R1,377,773.66	R722,935.93	R460,875.25	R193,962.48	R654,837.73
2	Sunette Steyn	R1,074,896.46	R485,717.29	R329,162.53	R260,016.64	R589,179.17
3	Terry Lynne Harris	R890,140.76	R432,712.12	R214,670.23	R242,758.41	R457,428.64
4	Thabi Ndlovu	R1,098,660.51	R423,777.24	R413,980.66	R260,902.61	R674,883.27
5	Marieta Snyman	R1,029,697.33	R561,683.21	R378,095.71	R89,918.41	R468,014.12
6	Nico Ferreira	R1,539,625.88	R826,075.99	R611,853.70	R101,696.19	R713,549.89
7	Rose Madumo	R1,669,344.66	R959,721.25	R340,589.29	R369,034.12	R709,623.41
8	Maggie Makwela	R1,046,314.41	R512,863.97	R282,128.42	R251,322.02	R533,450.44
9	Nomvula Nyoni	R1,067,830.07	R412,280.35	R487,863.10	R167,686.62	R655,549.72
10	Jane Phiri	R1,274,351.23	R565,440.90	R442,748.18	R266,162.15	R708,910.33
11	Gerhard van der Linde	R1,364,560.91	R615,671.83	R322,332.76	R426,556.32	R748,889.08
12	Larshan Naicker	R1,519,255.01	R803,097.98	R368,389.22	R347,767.81	R716,157.03
13	Manuel Rodrigues	R7,686,512.18	R4,088,710.72	R3,109,367.74	R488,433.72	R3,597,801.46
14	Benny Phaladi	R1,264,160.16	R651,630.81	R384,914.64	R227,614.71	R612,529.35
	TOTAL	-R19,046,549.73	R12,062,319.59	R8,146,971.43	R3,693,832.21	R11,840,803.64

Fund Reports





Fund Reports







Thank you
Sunette Steyn
steynsm@unisa.ac.za

