-



As experienced by different user groups

Mante Rantlha (Personal Librarian) Lucky Moloko (Branch Librarian) Susan Cross (Information Search Librarian)





1. Introduction

2. Experience of Encore by Branch Librarians

3. Experience of Encore by Information Search Librarians



Background

- The developing technologies have brought about tremendous change in the Library and Information world
- Libraries are now opting to go "e" in resources. Libraries catalogued resources are increased in millions
- The number of electronic databases resources are increasing in volumes
- The search engines such as Google, Yahoo etc. are increasing their contents in billions
- The more e-resources the more challenges they bring in the information retrieval process



The process of information retrieval becomes tedious and sometimes confusing for our clientele who ends up searching from only few familiar resources or search engines, leaving most of the resources unused.



On the other hand our users (both students and Academics) prefer to search from one platform – unlike learning to search from various multiple search platforms

hence

Users prefer to Google their searches because Google gives them one search platform and results with a click of the mouse





Therefore, platforms such as Encore is the answer to Librarians



What is Encore

- It is a quick search
- It is a new way of finding library catalogued material in a "Googlelike" search
- Through a single search box, Encore connects users to all the resources the library has catalogued
- It is an integrated discovery application that responds to searches with current scholarly and popular articles, eBooks, etc.



How to access Encore

- Log on to myUnisa
- Click on the Library tab
- Click on Find the Library Catalog





Home 💈				
Home 👙	Library Catalogue			
Library Catalogue	UNISA water			
About the Library Suggestions (a) Current and World (a) News				
	Catalogue Search: Title	Submit	View Entire Collection	
	¥	ncore		







Types of searches

Catalogue

Articles

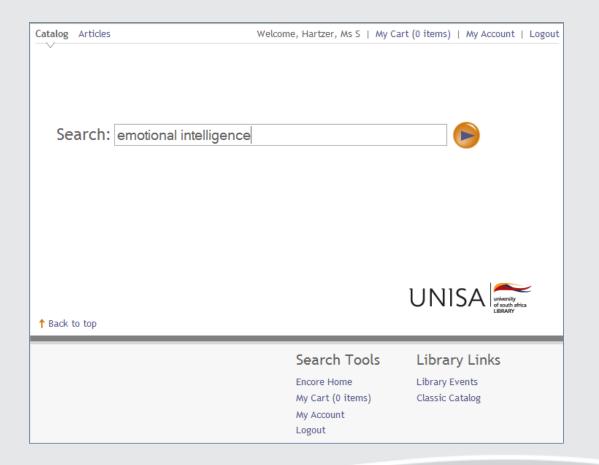
To view only articles

These articles are all coming from ResearchPro





Encore allows you to search by words or to search by means of a phrase, e.g.



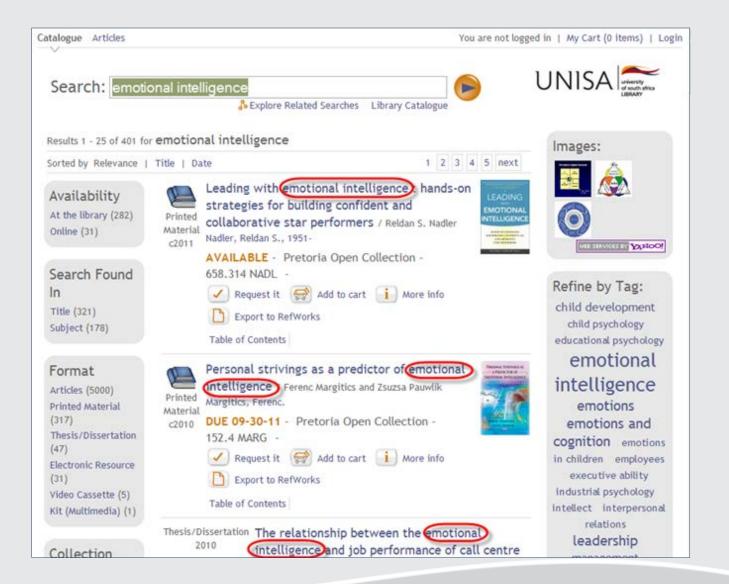


Sample search

emotional intelligence searched as words and then as a phrase

Please note that Encore has retrieved *emotional intelligence* as both a phrase and as separate words in the references below







UNISA

The search results display screen consists of 3 sections :

Left screen display

- to **refine** your results, click on any of the criteria on the left of the screen, e.g. *Format, Collection, Publish Date*
- this will result in fewer more specific results

Middle screen display

- results are displayed in the middle of the screen
- results are sorted and displayed by relevance

An Images search is displayed at the top right of the screen



Information Search Librarian's experience of Encore





Search Librarians get requests for literature searches, mainly from Honours, Masters and Doctoral students. The search requests are very specific

For each postgraduate literature search we do an **in depth** search in the following types of databases:

- thesis and dissertations
- South African and international journal articles
- the Unisa catalogue
- some specific web sites / Google Scholar
- e-books
- newspaper articles



Options?

Search Encore

Search Library Catalogue and other databases





To do an in depth searches we prefer to use the Library Catalogue for the following reasons:

1. We receive very specific searches

Example: Currency devaluation and coffee farmer's sustainability in developing countries or Ethiopia limited to last 10 years

For this search we need to retrieve very specific results

- South African and International theses and dissertations
- South African and international articles
- web information and books on the topic

It would not be possible on Encore



- 2. We need to provide a **separate list** for each type of information resource for students to understand results
 - On Encore we will retrieve all types of media interfiled





3. Not possible to do **complex searches** on Encore, using the OR operator or subject term

Encore uses a simple keyword search

It does a broad, quick search across all collections, NOT an in depth search



 Only articles from Research Pro – a selection of multidisciplinary databases - will display and the articles cannot be marked







5. Can't see from which database the articles were retrieved





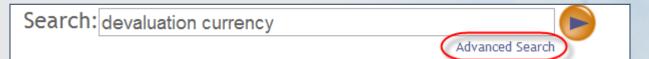
6. For "currency devaluation" more than 2000 articles were retrievedhow relevant would they be?

View over 2000 more





7. Searches on Encore are too time consuming. Does not allow us to limit the search at this stage. Must first go to advanced search.







.....and login

Enter your login details below:
Student no / Username: myUnisa / Network <u>Password</u> :
LOGIN clear

If you are logging in on a public terminal please remember to log out when y close your browser.

Students

To use myUnisa and access the Unisa Library's services you need to create To do this, you should

first <u>claim your myLife e-mail account</u> [You can <u>watch a short video</u> on how
then <u>join myUnisa</u> and create your myUnisa password [You can <u>watch a sh</u> this]

If you forget your myUnisa password you can use the Forgotten your myUni <u>here</u>.





8. At last you are at Research Pro – the selected **10** databases from where you can do a search ... **only** in the selected ones!





In Summary

- Our literature searches are to specific for Encore
- We need to provide the search results in separate list for our students. Encore interfiles them at the beginning of a search
- It is not possible to do complex searches on Encore
- Only articles from Research Pro are retrieved
- Can't mark / select articles to be exported
- Can't see immediately from which database an article is retrieved
- Too many irrelevant items are retrieved
- Too time consuming to find the articles retrieved from Encore



What can we do on Encore?

 We can start our search on *currency devaluation* and then, from the 'Refine by tag', use *developing countries* and then continue the search on the Library Catalogue

> Refine by Tag: balance of payments balance of trade devaluation of currency development countries development economics econometric models finance foreign exchange foreign exchange administration inflation informal sector macroeconomics structural adjustment



2. We can have a look at the "top results for articles" and see from which database it was retrieved. The rest of the search could then be done within this specific database

Top res	View over 8 more	
Article	PRIVATE-SECTOR PARTICIPATION IN THEWATER AND SANITATION S Annual Review of Environment & Resources, Nov 01, 2005; Vol. 30, No. 1, p. 145-183 PDF	ECTOR
Article	REFLECTIONS ON INDIGENOUS WOMEN'S ORGANISATIONS IN SUB-SA COMPARATIVE STUDY IN BRONG AHAFO REGION, GHANA. Singapore Journal of Tropical Geography, Mar 01, 2005; Vol. 26, No. 1, p. 82-101 PDF	HARAN AFRICA: A
Article	Currency Devaluation and Resource Transfer from the South to the Annals of the Association of American Geographers, Jun 01, 2003; Vol. 93, No. 2, p. 4 PDF	



3. We can login to see from which database the most articles were retrieved

EBSCO Academic Search Premier (2677)
Full Text (1703) Peer Reviewed (770)
ABI/INFORM Global (8)
Emerald Insight (Full-text)
ERIC (1)
PUBMED (12)
[More resources]



Conclusion

- We can use Encore for a exploratory search
- Could possibly use Encore for an undergraduate search
- When an in depth search for postgraduate clients must be done, the Library catalogue and specially selected databases are the way to go

